

APR/MAY/JUNE

0

0

MONTHLY MEMBERSHIP PROGRESS REPORT

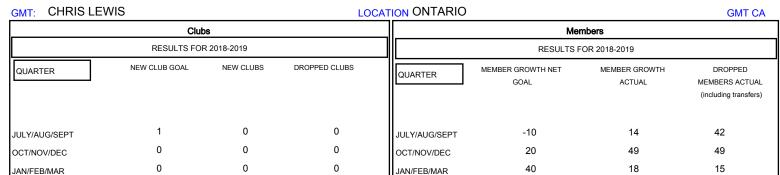
District A 3

Results as of: 01/31/2019

0

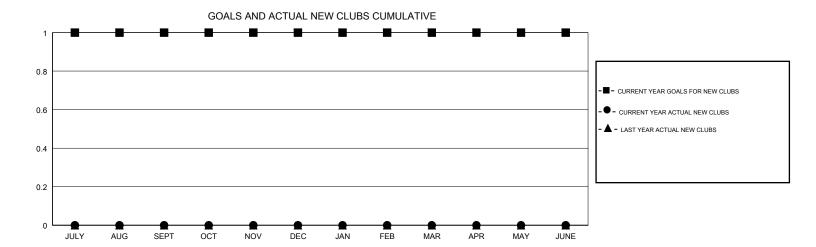
0

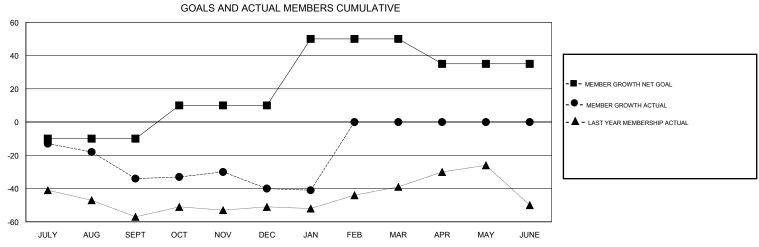
-15



APR/MAY/JUNE

0





DROPPED CLUBS: 0 DROPPED MEMBERS		28 CLUBS OF 50 ADDED 1 OR MORE NEW MEMBERS	GENDER DISTRIBUTION MALE 777 (61.47%) FEMALE 487 (38.53%) Women Percentage Fiscal Year Goal: 4%	
DECEASED	14	CLICK HERE FOR CUMULATIVE MEMBERSHIP DATA	TOTAL FAMILY UNIT MEMBERS	351
CLUB CANCELLED	0		15	182
OTHER	92		FAMILY MEMBERS PAYING HALF DUES	102
TOTAL	106		3020	